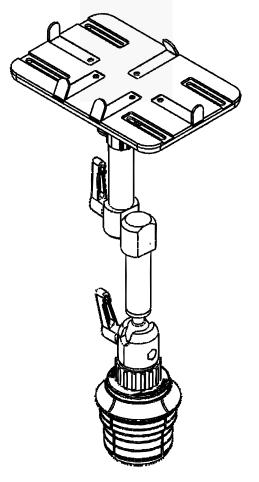
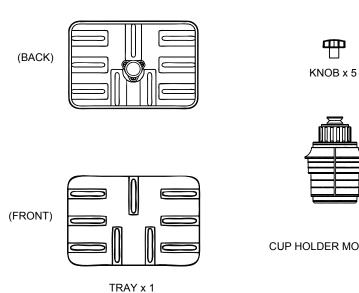
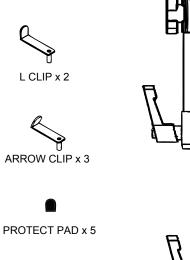


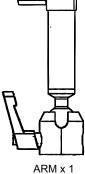
* Screw the holding plates tightly to the ball.

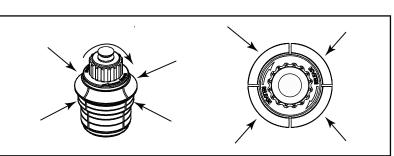




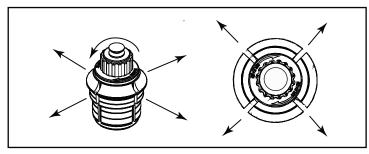




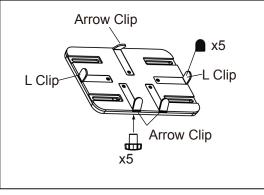




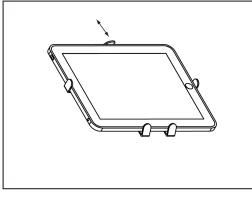
* Turn the grip clockwise to increase the diameter.



* Turn the grip counterclockwise to decrease the diameter.



* Stick the L CLIPS and ARROW CLIPS with PROTECT PADS and screw onto the TRAY with KNOBS.



* Only adjust the upper TRAY KNOB to put on or take out the ipad or the other elec device.



Max loading:1KG